next@acer

Acer (2353-TW) Analyst Debriefing

May 20, 2022 14:30-16:00

Speaker: Jason Chen Acer Chairman and CEO

Disclaimer

The information is provided for informational purposes only, and is not an offer to buy or sell or a solicitation of an offer to buy or sell any security issued by Acer or other parties.

Acer's statements that are not historical facts are forward-looking statements that indicate actions or results of actions that may occur in the future, based on current available information and underlying assumptions.

Acer does not warranty their accuracy, reliability and completeness. There are a number of factors such as economic conditions, firms abilities, industry environment that could cause actual results and developments to differ materially from those expressed or implied by forward looking statements. Investors should not place undue reliance on them.



Recap the Acer Global Press Conference



Vero series

- Consumer Products
- Commercial Products
- More gadgets & apparels



Swift 3 OLED

- 14" OLED QHD
 - OceanGlass Touchpad



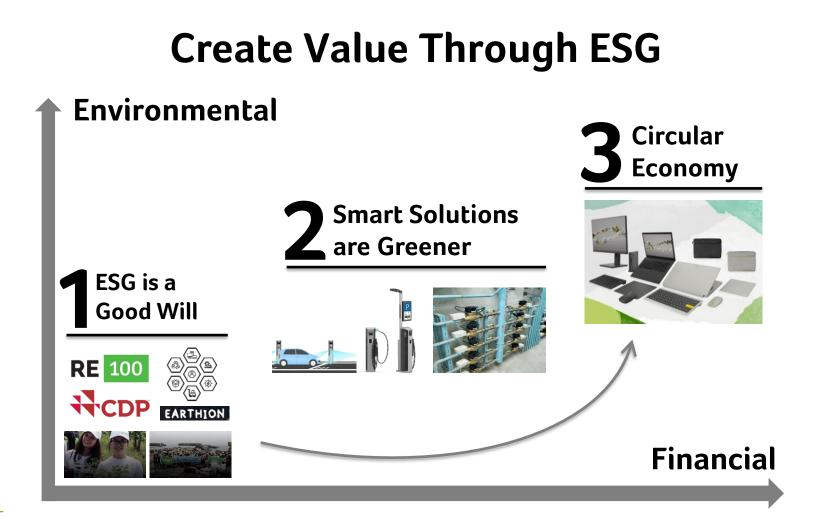
Predator Helios 300 SpatialLabs Edition

- <u>TrueGame App</u> Stereoscopic 3D gaming
- <u>Go App</u> 2D-to-3D



SpatialLabs View Pro

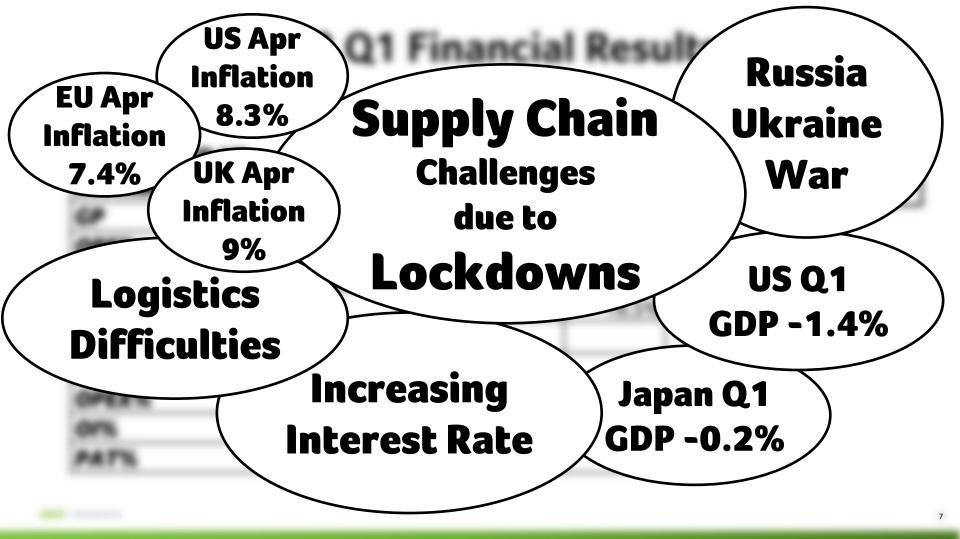
Model Viewer



2022 Q1 Financial Results

	Q1'21	Q1'22	
(NTD M)	Actual	Actual	YoY
Revenue	71,558	78,373	9.5%
GP	8,312	8,853	6.5%
OPEX (excl. other income)	5,535	5,958	7.6%
01	2,806	2,914	3.8%
PAT	2,743	2,235	-18.5%
GP%	11.6%	11.3%	
OPEX%	7.7%	7.6%	
01%	3.9%	3.7%	
PAT%	3.8%	2.9%	

Highest Q1 Revenue in 9 Years



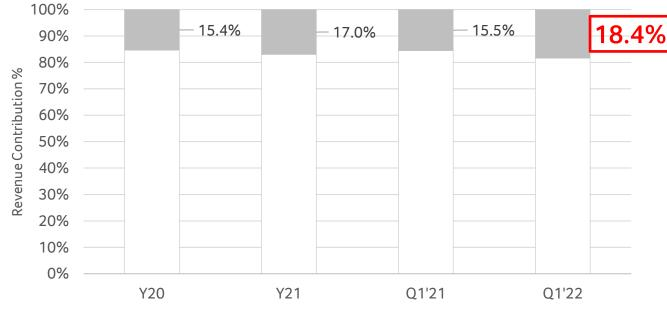
Market Dynamics Has Changed

Revenue Results						
(NTD M)	Apr'21	Mar'22	Apr'22	МоМ	YoY	
Acer	24,950	30,310	19,225	-36.6%	-22.9%	

Meanwhile,

- Commercial NB: <u>+43.9% YoY</u>, YTD +28.5%
- Vero: +6% MoM
- Server (Altos): <u>+114% YoY</u>, <u>YTD +271.7%</u>
- Public listed subsidiaries: YoY 34.7%, YTD 36.5%

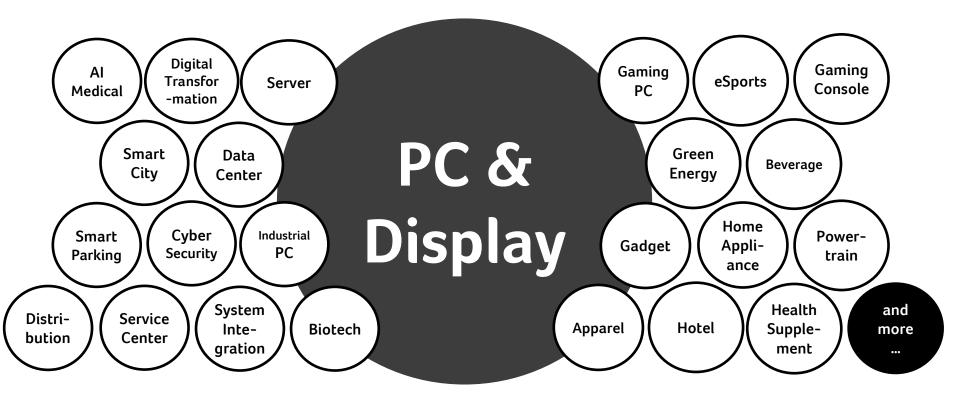
Continue New Business Growth Momentum



🗆 PC + Display

New initiatives

Weather through Industry Dynamics



next@acer

Q&A